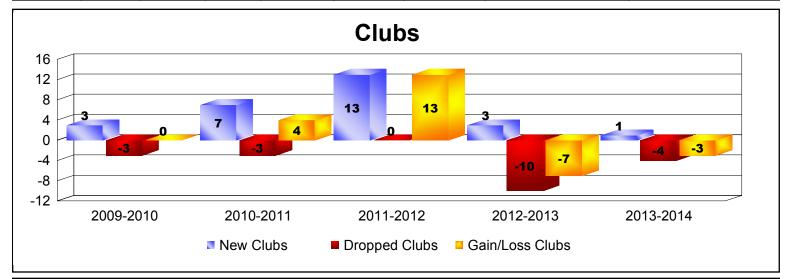
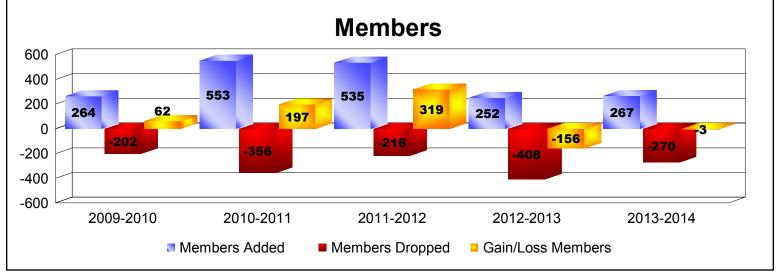
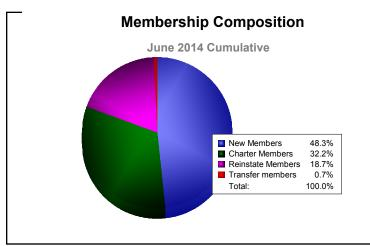
District 301 C

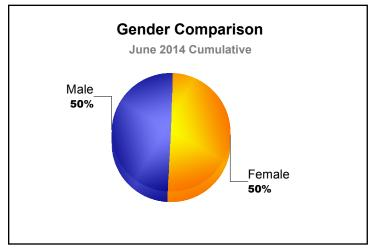
As of June 2014 Cumulative

Year	New Clubs	Dropped Clubs	Gain/ Loss Clubs	New Members	Charter Members	Reinstate Members	Transfer Members	Total Member Added	Total Members Dropped	Gain/ Loss Members
2009-2010	3	-3	0	167	65	32	0	264	-202	62
2010-2011	7	-3	4	250	141	162	0	553	-356	197
2011-2012	13	0	13	139	268	127	1	535	-216	319
2012-2013	3	-10	-7	134	62	56	0	252	-408	-156
2013-2014	1	-4	-3	129	86	50	2	267	-270	-3
Average	5	-4	1	164	124	85	1	374	-290	84









MBR0065 Page 1 of 1 9/2/2014 12:30:13PM